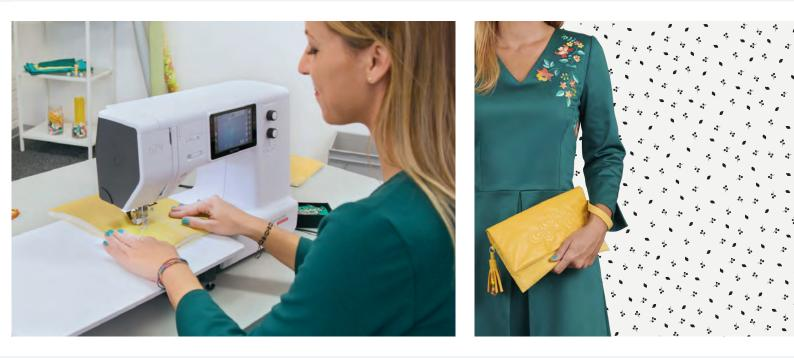
bernette Accessory Catalog









www.bernette.com





| Machine Overview Sewing and Embroidery Machines

Category G

b70 DECO
 b77
 b79



Chapter 1

Presser Feet for Sewing Machines

General sewing

Zigzag Foot	8
Zigzag Foot for Dual Feed	8
Zigzag Foot with Guide	8
Zigzag Foot with Non-Stick Sole	9
Roller Foot	9
Walking Foot	9
Straight Stitch Foot	10
Straight Stitch Foot for Dual Feed	10

Buttons and Buttonholes

Buttonhole Foot with Slide	11
Button Sew-On Foot	11

Elastic/Stretch Materials

Overlock Foot	12
Overlock Foot for Dual Feed	12

Zippers

Zipper Foot	13
Zipper Foot for Dual Feed	13
Invisible Zipper Foot	13

Hems and Topstitching

Blindstitch Foot	14
Blindstitch Foot for Dual Feed	14
Edgestitch Foot	14
Hemmer Foot	15
Hemmer Foot for Dual Feed	15
Binder Attachment for Pre-folded Bias Tape	15
Adjustable Binder Attachment	16

Decorative Sewing

Embroidery Foot	17
Embroidery Foot with Clear Sole	17
Open Embroidery Foot	17
Open Embroidery Foot for Dual Feed	18
Gathering Foot	18
Ribbon—Couching Foot	18
Cording Foot	19
Cording Foot for Dual Feed	19
Beading and Sequins Foot	19
Pintuck Foot	20
Piping Foot	20
Universal Presser Foot Holder	20

Embroidery

Embroidery Foot	21
Hopper Embroidery Foot	21

Patchwork

Patchwork Foot	22
Patchwork Foot for Dual Feed	22

Quilting

29

Darning Foot/Embroidery Foot	23
Free Motion Embroidery Foot	23
Ruler Foot	23

Presser Foot Sets

Presser Feet Set Decoration	24
Presser Feet Set b33/b35	24
Presser Feet Set b37/b38	24
Presser Feet Set Quilting	25
Presser Feet Set b77/b79	25
Presser Feet Set Decoration b77/b79	25

Chapter 2

Accessories for	
Sewing Machines	

Accessories for Sewing Machines	
Straight Stitch Plate	28
Darning Plate	28
Bobbins	28
Right Seam Guide	29
Finger Guard	29

Slide-on Table	30
Pressure Foot Lifter	30
USB Stick	30
Touchscreen Pen	31
Carrying Case for Sewing Machines	31
XL Trolley System	31
Needle Assortment	32

Chapter 3

Accessories for Embroidery Machines

Fabric-Feeding Aid for Sewing Buttonholes

Accessories	for
Embroidery	Machines

Multiple Spool Holder	34
Multiple Spool Holder Extension	34
Chicago Embroidery Hoops	34

Deco340 Embroidery Hoops	
b70 Series Embroidery Hoops	35
Magnetic Embroidery Hoop	35
BERNINA CutWork Tool	36

38

Chapter 4

Software

Chapter 5

Accessories for **Overlockers/Sergers**

Software

General sewing

BERNINA Embroidery Software 9

BERNINA Toolbox

39

Standard Presser Foot	43
Standard Presser Foot with Clear Sole	43
Ribbon–Couching Foot	43
Belt-Loop Foot	44

Hems and Topstitching

3	
Double Fold Binder Attachment #C21	45
Single Fold Binder Attachment #C22	45
Elasticator Foot	45
Blindstitch Foot	46
Hemmer Foot	46
Binder Attachment for Unfolded Bias Tape	46

Decorative Sewing

Piping Foot	47		
Beading and Sequins Foot			
Cording Foot	47		
Gathering Foot	47		
Lace Foot	48		
Hemmer and Lace Foot	48		

Presser Foot Sets

Presser Feet Set Cover/Combo	49
Presser Feet Set Overlock/Combo	49

Other Accessories

Cut-Offs Bin	50
BERNINA Tweezers	50
CS Lock Tool	50
Carrying Case for Overlockers/Sergers	51
XL Trolley System	51

Information on the bernette Accessories Catalog

Main Categories

The Machine Overview lists the bernette sewing and embroidery machines as well as the overlockers and divides them into alphabetically labeled categories. These categories indicate which of the accessories are compatible with which machine models. Your bernette specialist dealer will be delighted to assist and support you when it comes to selecting accessories.

Example

- 1. Find your model in the machine overview and note the category.
- 2. Find the required accessory in the presser foot list or in the table of contents, and check compatibility based on category.



Equipment and Scope of Delivery

In this accessories catalog, exemplary images are used for illustration purposes. The products shown in the pictures do not necessarily correspond to the actual scope of delivery. The product may be subject to change depending on the country of delivery.

For technical reasons and in order to improve the product, changes may be made to the equipment of the machine and the scope of delivery at any time and without prior notice.

You will find the latest version of the accessory catalog in other languages at: www.bernette.com/accessories



General sewing

Zigzag Foot



The Zigzag Foot is a real all-rounder and is suitable for the most common sewing activities. It is also optimal for special sewing projects. Besides very simple attractive decorative stitches, it is perfectly suited for realizing patchwork ideas.



502 020 59 96	A1		D1		
502 020 60 07	A2				
502 020 69 03	A3	В	D2		
502 060 14 08				F1	
502 060 14 09				F2	
502 020 93 64					G2,3
502 021 03 17			E		

Zigzag Foot for Dual Feed



The Zigzag Foot for Dual Feed features a recess on the rear side of the presser foot to activate the integrated dual feed. This ensures a consistent feed with multiple layers of fabric and difficult-to-feed materials.



. . .

G2,3

Zigzag Foot with Guide

502 020 92 89



The Zigzag Foot with Guide turns precise sewing into child's play. The most common seam allowances are marked on the guide arm, and the lateral guide ruler can be quickly adjusted accordingly.



502 021 03 12	А	В	D	Е		G2,3■
502 060 14 90					F2	

G2,3: In combination with the Universal Presser Foot Holder 502021.03.91

General sewing

Zigzag Foot with Non-Stick Sole



The presser foot sole with a non-stick coating provides an even better ride over materials that are difficult to work with, such as leather, plastic, vinyl or the like.



502 060 14 10					F1	
502 060 13 47					F2	
502 020 93 04						G2,3
502 021 02 92	A	В	D	E		

Roller Foot



The Roller Foot is a specialist when sewing on difficult-to-feed materials. Thanks to its roller on the underside of the foot, it glides effortlessly over materials such as leather and vinyl, as well as fabrics with a strong surface structure.



502 021 03 13	А	В	D	Е		G2,3∎
502 060 14 84					F1	
502 060 14 85					F2	
G2.3: In combination with the	Universa	Presser Foot	Holder 502021	03.91		

Walking Foot




Fabrics that are difficult to work with are best sewn with the Walking Foot. It supports the fabric feed with a second feed dog on the top of the foot. The sewing project is moved in synchronization with the lower feed dog to ensure a smooth sewing process.



502 060 14 11					F1	
502 060 13 50					F2	
502 021 02 93	A	В	D	Е		

General sewing

Straight Stitch Foot



Straight Stitch Foot for Dual Feed



502 020 92 94

The Straight Stitch Foot for Dual Feed features a recess on the rear side of the presser foot to activate the integrated dual feed. This ensures a consistent feed with multiple layers of fabric and difficult-to-feed materials.



G2,3

Buttons and Buttonholes

Buttonhole Foot with Slide



D1[□]

D2

D1°

Е


F1

F1

F2

G2,3

The buttonholes can be sewn easily in different versions, either with or without using yarn reinforcement. Any number of buttonholes can be sewn at exactly the same length.



502 020 92 98 502 021 03 18 A1,2* A1: Milan 2, Moscow 2, Rome 3 D1: sew&go 1, 3 A1: Milan 3, Moscow 3 D1: sew&go 5

502 020 59 97

502 020 70 20

502 020 87 86

502 060 13 53

502 060 13 54

502 060 13 55

A1

A3 В

Button Sew-On Foot



Besides buttons in different sizes, this presser foot can also be used to sew on rings or hooks. The Button Sew-On Foot has a non-slip sole which prevents the button from slipping away.



502 020 59 98*	A	В	D			
502 060 13 56					F1	
502 060 13 57					F2	
502 020 92 91						G2,3
502 021 02 95	A	В	D	E		

* While stocks last

Elastic/Stretch Materials

Overlock Foot



The Overlock Foot allows you to professionally finish edges and to sew overlock-like seams. It is likewise excellent for creating decorative cuffs and hems on the most common knit fabrics.



502 020 59 91	A1		D1		
502 020 73 08*	A2,3	В	D2		
502 060 13 58					F1
502 060 13 59					F2
502 021 03 15	A2,3	В	D2	E	

Overlock Foot for Dual Feed



The Overlock Foot for Dual Feed features a recess on the rear side of the presser foot to activate the integrated dual feed. This allows an even feed with several layers of fabric. With elastic fabrics, the waving of the seam is reduced.



502 020 92 97

G2,3

Zippers

Zipper Foot



Thanks to its narrow shape, zippers of different types are sewn in very easily. The fabric is fed evenly while sewing closely along the rows of teeth.



502 060 13 61	F2
502 021 03 19 A B D E	

Zipper Foot for Dual Feed



The Zipper Foot for Dual Feed features a recess on the rear side of the presser foot to activate the integrated dual feed. This ensures a consistent feed with multiple layers of fabric and difficult-to-feed materials.




502 020 92 90

Invisible Zipper Foot



G2,3

This foot is simply perfect to sew in zippers. Due to the
concealed processing, the zipper becomes invisible which looks
particularly elegant on the sewing project.



502 060 13 62					F1	
 502 060 13 63					F2	
502 020 93 05						G2,3
502 021 02 96	A	В	D	E		

Hems and Topstitching

Blindstitch Foot



This foot is best suited to sew blind hems or to topstitch edges. The stitches only pierce the hem so that the stitch holes are hardly visible on the right side of the fabric.



502 020 60 09*	A2,3	В	D2			
502 020 59 93*	A1		D1			
502 060 13 64					F1	
502 060 13 65					F2	
502 021 02 97	А	В	D	E		
* While stocks last						

Blindstitch Foot for Dual Feed



The Blindstitch Foot for Dual Feed features a recess on the rear side of the presser foot to activate the integrated dual feed. This ensures a consistent feed with difficult-to-feed materials.



G2,3

Edgestitch Foot

502 020 93 01



This presser foot with guide facilitates topstitching edges, hems and pleats; it is helpful when sewing on lace or ribbons and to reinforce edges. The guide lets you sew perfect seams and hems running parallel to the edge.






G2,3: In combination with the Universal Presser Foot Holder 502021.03.91

Hems and Topstitching

Hemmer Foot



In order to create professional hems, this special presser foot is perfect. It wraps the fabric twice. This creates a narrow circular hem which is then neatly fixed with the straight stitch by the needle.



502 020 59 95	A1		D1			
502 060 13 67					F1	
502 060 13 68					F2	
502 040 51 13						
502 040 60 29	A1,3	B1,3				
502 021 02 99	A2,3	В	D2	E		

Hemmer Foot for Dual Feed



The Hemmer Foot for Dual Feed features a recess on the rear side of the presser foot to activate the integrated dual feed. This ensures a consistent feed with multiple layers of fabric and difficult-to-feed materials.

502 020 92 95

G2,3

Binder Attachment for Pre-folded Bias Tape



The Binder Attachment serves the purpose to bind edges with pre-folded bias tapes which are sewn on with a practical or a decorative stitch.



502 060 13 6	9			F1	
502 060 13 7	0			F2	
502 021 03 0	0 A1	D1	E		G2,3

G2,3: In combination with the Universal Presser Foot Holder 502021.03.91

Hems and Topstitching

Adjustable Binder Attachment



Thanks to the adjustable Binder Attachment, binding edges with pre-folded tapes is performed in no time at all. For precise sewing results, the tape and the sewing material are guided along the edge of the presser foot.



 502 021 03 01
 A1
 D1
 E
 G2,3"

 • G2,3: In combination with the Universal Presser Foot Holder 502021.03.91

Embroidery Foot



The Embroidery Foot is a real expert when it comes to embroidering and decorating; simply perfect for sewing beads, decorative stitches and to sew on appliqués.



502 020 59 92*	A1	D1			
502 060 13 71				F1	
502 020 92 99					G2,3
502 021 03 20	A1	D1	Е		

Embroidery Foot with Clear Sole



The clear sole provides a good view of the sewing project at any time. Decorative stitches, beads, appliqués as well as sewing free blanket stitches can therefore be performed particularly successfully.



502 060 13 77					F1	
502 060 13 78					F2	
502 021 03 21	A	В	D	E		G2,3

G2,3: In combination with the Universal Presser Foot Holder 502021.03.91

Open Embroidery Foot

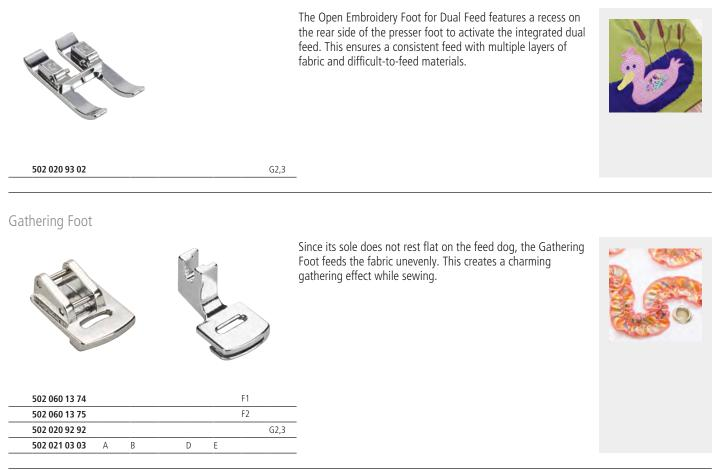


This foot is used to create appliqué and embroidery designs and for sewing over lines and patterns. The open shape ensures a clear view of the seam which makes it ideal for sewing on ribbons and tapes.



502 060 13 72					F1	
502 060 13 73					F2	
502 021 03 02	A	В	D	E		

Open Embroidery Foot for Dual Feed



Ribbon–Couching Foot



502 021 03 04	А	В	D	Е		G2,3∎
502 060 13 76					F2	

when being sewn on.



G2,3: In combination with the Universal Presser Foot Holder 502021.03.91

Cording Foot

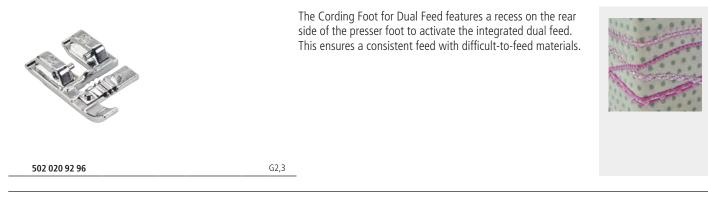


The Cording Foot is designed to facilitate sewing on thin cords or strings. The grooves on the bottom of the foot allow several cords to be sewn on in one go.




502 020 59 90*	A1		D			
502 060 13 79					F1	
502 060 13 80					F2	
502 020 60 05*	A2,3	В				
502 021 03 05	A	В	D	E		
* While stocks last						

Cording Foot for Dual Feed



Beading and Sequins Foot



For creative work with beaded or sequined ribbons. The groove in the center of the foot serves as a guide as well as a support for sewing on cords, beaded and sequined ribbons.



G2,3: In combination with the Universal Presser Foot Holder 502021.03.91

Pintuck Foot

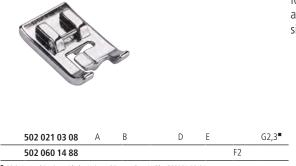


The Pintuck Foot with 5 grooves is designed to sew pintucks with a twin needle. With the help of the grooves, parallel



502 021 03 07	А	В	D	Е		G2,3■	
502 060 14 86					F1		-
502 060 14 87					F2		Combination
G2.3: In combination with the	Universal	Presser Foot	t Holder 502021.03.	.91			-

Piping Foot



The Piping Foot with its two guide grooves is perfectly suited for creating and sewing on piping. This is how highlights are added to home textiles or clothing. The foot also masters the simultaneous sewing on of two cords effortlessly.



G2,3: In combination with the Universal Presser Foot Holder 502021.03.91

Universal Presser Foot Holder



To secure a multitude of application-oriented presser feet for general and decorative hemming and top stitch work.



502 021 03 91

G2,3

Embroidery

Embroidery Foot



С

С

B2

The Embroidery Foot is a real expert when it comes to embroidering and decorating; simply perfect for sewing beads, decorative stitches and to sew on appliqués.



Hopper Embroidery Foot

502 060 06 52


502 060 08 72

502 020 81 80

502 020 93 03



The Hopper Embroidery Foot is the perfect choice when embroidering on pile and bulky fabrics, such as terrycloth. Due to the spring mechanism, the material to be embroidered is optimally pressed down, and at the same time, the movability of the foot compensates for uneven areas, such as with puffy fonts or multi-layer quilts, which results in a beautiful stitch formation.



502 020 93 26

G1,3

G1,3

Patchwork

Patchwork Foot



This foot is ideal for patchwork projects with exact seam allowances of 1/4 and 1/8 inch. The fabric edges can be guided either along the foot or along the edge of the seam guide. This makes precise sewing very simple.



502 020 70 52*	А	В					with Guide
502 020 60 02*			D				without Guide
502 060 13 81					F1		1/4" with Guide
502 060 13 82					F2		with Guide
502 021 03 09	А	В	D	E		G2,3∎	with Guide
* While stocks last							_

G2,3: In combination with the Universal Presser Foot Holder 502021.03.91

Patchwork Foot for Dual Feed



The Patchwork Foot for Dual Feed features a recess on the rear side of the presser foot to activate the integrated dual feed. This ensures a consistent feed with multiple layers of fabric and difficult-to-feed materials.

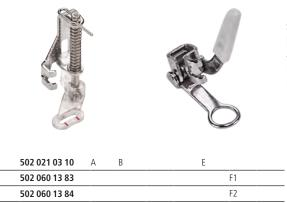


502 020 92 93

G2,3

Quilting


Darning Foot/Embroidery Foot



It is an expert when it comes to free-motion sewing and is best suited for darning holes and tears. Moreover, the darning process can be facilitated with the help of an embroidery hoop, as the hoop provides a stabilizing effect. The foot can also be used to create attractive decorations such as lace or monograms.



Free Motion Embroidery Foot



The open embroidery sole offers a clear view of the area to be embroidered. Precise and creative free-motion projects such as monogram and Richelieu embroidery as well as thread painting can be accomplished with ease. It is also excellent for contour quilting and free-motion quilting of tiny details (microstippling).



Ruler Foot



This foot allows you to sew along plexiglas rulers to create
decorative quilt designs such as lines, feathers, circles etc.



502 060 14 93					F2	
502 021 03 87	A	В	D	E		
502 021 03 88						G2,3

Presser Foot Sets

Presser Feet Set Decoration



D1 E

This set for the sewing machines b05 CRAFTER, b05 ACADEMY and selected models of the sew&go and Milan series consists of 9 presser feet for special stitches and decorative sewing work.

Set Contents

Ribbon—Couching Foot Binder Attachment for Pre-folded Bias Tape Beading and Sequins Foot Pintuck Foot Gathering Foot Cording Foot Piping Foot Zigzag Foot with Guide Roller Foot



Presser Feet Set b33/b35

502 021 03 14 A1

		This set for the sewing machines b33 and b35 contains 10 useful presser feet for special stitches and sewing work.	_
		Set ContentsZigzag Foot with Non-Stick SoleInvisible Zipper FootOverlock FootGathering FootCording FootPatchwork Foot with GuideStraight Stitch FootOpen Embroidery FootEmbroidery FootDarning Foot/Embroidery Foot	
502 060 14 16	F1		

Presser Feet Set b37/b38



This set for the sewing machines b37 and b38 contains 10 useful presser feet for special stitches and sewing work.

Set Contents

Zigzag Foot with Non-Stick Sole Invisible Zipper Foot Hemmer Foot Gathering Foot Cording Foot Patchwork Foot with Guide Straight Stitch Foot Edgestitch Foot Ribbon–Couching Foot Darning Foot/Embroidery Foot



502 060 14 17

F2

Presser Foot Sets

Presser Feet Set Quilting



Presser Feet Set b77/b79



G2,3

Presser Feet Set Decoration b77/b79



This set for the sewing and embroidery machines b77 and b79 contains 9 useful presser feet for special decorative stitches and sewing work.

Set Contents


Universal Presser Foot Holder Ribbon—Couching Foot Binder Attachment for Unfolded Bias Tape Beading and Sequins Foot Pintuck Foot Embroidery Foot with Clear Sole Piping Foot Zigzag Foot with Guide Roller Foot



502 021 03 92



Straight Stitch Plate



Darning Plate



This Darning Plate is supportive when darning holes and tears. It prevents the fabrics from being pulled in while sewing. And it can also be used to sew on buttons.

502 020 74 86

D1


Bobbins



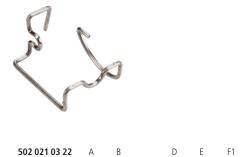
The bernette hook system requires its own bobbin for the bobbin thread, either for sewing or for embroidering.

502 060 13 90						F1		10 pcs
502 060 13 92			С			F2		 10 pcs
502 020 93 11		В					G	 10 pcs
502 021 03 23	А			D	E			 10 pcs

Right Seam Guide



Finger Guard



The Finger Guard is a simple safety device which protects the fingers from injury. Especially for children and sewing beginners it is a perfect completion. The Finger Guard can be used with most sewing feet and is simply fitted to the shank.

G2,3

Fabric-Feeding Aid for Sewing Buttonholes



In combination with the Buttonhole Foot with Slide, this aid improves the feed when sewing buttonholes on thick and fluffy materials, as well as on edges.



502 060 13 87 F2

Slide-on Table



The Slide-On Table makes it possible to extend the already existing work surface and is a convenient support with larger sewing projects.

502 060 13 88	F2
502 020 93 19	GZ
502 021 03 24	E

Pressure Foot Lifter

502 020 93 15



With the help of a knee lifter, the presser foot is lifted and the feed dog is lowered at the same time. This also increases the gap between stitch plate and presser foot, and leaves both hands free to guide your project.

G2,3

USB Stick



The USB stick is a handy portable storage medium to store data and embroidery designs.

502 060 08 87	B2	С	
104 081 70 00			G1,3

Touchscreen Pen

For easy operation of the touchscreen on sewing and embroidery machines. Using the Touchscreen Pen helps keep the screen clean.



502 020 93 20

G

G

Carrying Case for Sewing Machines



Keep your sewing machine and embroidery module in tip-top condition while you're traveling. The inner compartments provide additional space for storing accessories.

XL Trolley System



036 180 70 00

The practical trolley and embroidery-module bag are very sturdy, and are perfect for transporting your machine when you're on the go. Numerous inner and outer pockets offer plenty of room for accessories. Robust wheels and an extendable telescopic handle allow you to pull your sewing machine and attached embroidery module behind you with ease. The side handles are also convenient when loading and unloading the bags. The embroidery-module bag can be attached to the trolley's telescopic handle or carried separately with the adjustable shoulder strap.





Needle Assortment



The BERNINA Needle Assortment contains high-quality needles of various types and sizes for different materials and applications.



bernina.com/needleassortment



Accessories for Embroidery Machines

Multiple Spool Holder



The Multiple Spool Holder offers quick access to threads as well as thread changes, which is especially useful for multicolored embroidery designs. The path from the telescopic thread stand to the needle is also longer, allowing difficult yarns to untangle before being sewn.



bernina.com/multiple-spoolholder

Multiple Spool Holder Extension



By using the practical extension, additional spools can be placed.


008 979 71 00





bernina.com/multiple-spoolholder-extension

Chicago Embroidery Hoops



С

These embroidery hoops are helpful aids for the precise creation of small up to large embroidery projects. Due to the template with a practical grid, the embroidery project can be placed accurately.

Embroidery area:

S: 4 x 4 cm M: 10 x 10 cm L: 11 x 17 cm

S


M

L



Accessories for Embroidery Machines

Deco340 Embroidery Hoops



С

These embroidery hoops are helpful aids for the precise creation of small up to large embroidery projects. Due to the template with a practical grid, the embroidery project can be placed accurately.

Embroidery area: A: 12.6 x 11 cm B: 14 x 20 cm C: 5 x 5 cm F: 12.6 x 11 cm

А

В

С



b70 Series Embroidery Hoops

502 060 06 03

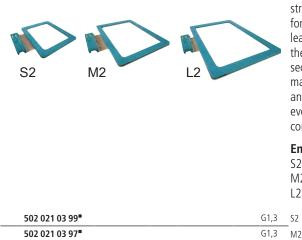


These embroidery hoops are helpful aids for the precise creation of small up to large embroidery projects. Due to the template with a practical grid, the embroidery project can be placed accurately.

Embroidery area: S: 5 x 7 cm M: 12 x 18 cm L: 16 x 26 cm



Magnetic Embroidery Hoop



The Magnetic Embroidery Hoop Snap Hoop Monster is the strong helper when it gets tricky when embroidering. Especially for embroidery projects with delicate fabrics such as velvet, leather or vinyl, the Magnetic Embroidery Hoop Snap Hoop is the appropriate choice. The Snap Hoop holds the fabric securely in place without leaving any unwanted pressure marks. Once an area is embroidered, the fabric can be easily and conveniently re-hooped. Because of its easy handling, even more bulky items such as jackets, caps or shorts can be comfortably hooped in the Snap Hoop.






Embroidery area:

S2: 10 x 10 cm M2: 13 x 18 cm L2: 14 x 26 cm

G1,3 L2

Snap Hoop Monster



Accessories for Embroidery Machines

BERNINA CutWork Tool



The BERNINA CutWork Tool turns the bernette embroidery machine into a precise cutting tool that can be used to cut out great motifs, which can then be arranged to create decorative and multi-layered embroidery designs. Embroidery combined with CutWork motifs inspires and achieves captivating effects. For successful start, the BERNINA Embroidery Software version 8 or higher is required along with the CutWork Tool. The BERNINA Embroidery Software 8 and the corresponding are compatible with the b70 DECO, the b79, the Chicago 7 (from V 1.62), the Deco 340 (from V 1.1) and the Deco 340plus.

 502 020 93 22	B2	С	G1,3	_
033 375 72 00	B2	С	G1,3	CutWork Needles, 2 pcs.
				-





BERNINA Embroidery Software 9



DESIGN YOUR DREAMS – CREATE YOUR IDEAS – CONNECT YOUR WORLD!

BERNINA Embroidery Software 9 the new software developed for long-time embroidery enthusiasts as well as for embroidery beginners. It opens the doors to outstanding and creative embroidery.

The DesignerPlus offers all the great, new and amazing embroidery features for creative minds who love to design unique motifs.

The Creator is the starter product to access the world of embroidery. The new digitalization tools such as welding and branching provide a quick way to make dreams come true. Additional fonts as well as the new keyboard embroidery design collection offer unlimited possibilities to create designs with alphabets.

Not only new, but also awesome is the ability to transfer an embroidery design from your computer to your embroidery machine via WiFi.

Why not try it out? Download a free trial version of the BERNINA Embroidery Software 9 for 30 days at www.bernina.com/V9.

- B DesignerPlus Full Version (incl. BERNINA WiFi device)
- Version update for versions 6, 7 and 8 (incl. BERNINA WiFi Device)
- Upgrade for V9 Creator (incl. BERNINA WiFi Device)
- ,3 Creator Full Version
- 1,3 BERNINA WiFi Device
- 31,3 DesignerPlus Full Version
 - 3 Version Update for Versions 6, 7 and 8
- G1,3 Upgrade for V9 Creator



bernina.com/V9

105 716 50 00 "		C	G1,3	Desi
105 716 50 01		С	G1,3	Vers
105 716 50 02		C	G1,3	– Upgi
105 716 50 04	B2	C	G1,3	Crea
105 717 50 00		C	G1,3	BERI
105 716 50 20	B2	С	G1,3	Desi
105 716 50 21	B2	С	G1,3	Vers
105 716 50 22	B2	С	G1,3	– Upgi

available only in USA/Canada

Software

BERNINA Toolbox



BERNINA Toolbox – The right tool for every embroidery project

Ideal for those first steps into the world of embroidery, the BERNINA Toolbox software will wow you with its simplicity and intuitive operation. It offers a wide range of embroidery motifs and lettering options.

The BERNINA Toolbox consists of individual modules that can be combined as wished, depending on your intended application. The software can be installed on computers running on either Mac or Windows operating systems.

You'll find the embroidery motif library in the BERNINA Cloud, the web service where embroidery motifs are displayed, saved and edited. The website www.berninacloud.comgives you access to the contents of the Toolbox via your PC, smartphone or tablet, letting you edit embroidery motifs any time, anywhere. To embroider the motifs, simply download them in

anywhere. To embroider the motifs, simply download them in the desired embroidery format.

In principle, the BERNINA Toolbox can be installed on any number of devices, although the software may be used simultaneously on no more than two. The software licenses are easy to activate and deactivate, allowing for flexible use. A 30-day trial version is available for free download at www.bernina.com/toolbox-trial.

101 425 70 01	B2	С	G1,3	Lettering Basic
101 425 70 00	B2	С	G1,3	Editing
101 425 70 02	B2	С	G1,3	Lettering
101 425 70 03	B2	С	G1,3	Monogramming
101 425 70 04	B2	С	G1,3	Bundle
101 425 70 05	B2	С	G1,3	30-day trial version



bernina.com/toolbox-bundle

	-								-	
								ies		
		0	ve	rlo	ck	ers	5/S	erg	ger	S
								•		
Contraction of the second	[=	752								
	1	чн 8	5	Į.						
		2								
	<u> </u>	ĥ	121		Ĺ, T					



.

Machine Overview Overlockers

Category A

b42 FUNLOCK
 b44 FUNLOCK
 b48 FUNLOCK



Category B

b62 AIRLOCK
 b64 AIRLOCK
 b68 AIRLOCK



General sewing

Standard Presser Foot

The Standard Presser Foot is a faithful helper for everyday overlock and coverstitch work.





502 040 60 24	A1	B1		
502 040 51 06	A2			
502 040 51 07	A3			
502 040 55 77		B2,3		

Standard Presser Foot with Clear Sole



502 040 60 26 A1,3 B1,3

Ribbon–Couching Foot



502 040 60 17 A2,3 B2,3

The clear sole provides an optimal view of the sewing project; ideal for decorative seams which have been marked beforehand and precise positioning at the beginning or end of the seam.



To sew on narrow ribbons and tapes. With the help of the adjustable guide, ribbons and tapes of different widths can be precisely guided into the seam.



General sewing

Belt-Loop Foot



502 040 51 10 A1,3 B1,3 The Belt-Loop Foot is used to fold bias tapes or straight strips to create straps or belt loops, sewn quickly and easily with the coverstitch or chainstitch.





Hems and Topstitching

Double Fold Binder Attachment #C21



Due to the top bottom double fold binder attachment, fabric edges and necklines can be perfectly bordered with bias tape. The unfolded tape is inserted through the attached guide rail, folded over twice on the upper and lower sides of the bias tape and sewn on with a cover or chain stitch. For the perfect look, the bias tape can also be self-made.

Tapes of 36 mm width result in a finished width of approx. 10 mm.

An attachment adapter is required to use the binder attachment.

C21	103 786 70 00	A1,3	B1,3	1) 10/36 mm
	103 788 70 00	A1,3	B1,3	2) Accessories Holder




45



bernina.com/foot-C21

Single Fold Binder Attachment #C22



With the single fold binder attachment, fabric edges and necklines can be perfectly bordered with bias tape. The unfolded tape is inserted through the attached guide rail, folded over on the upper side while the under side remains open, and is then sewn on with a cover stitch. For the perfect look, the bias tape can also be self-made.

Tapes of 40 mm width result in a finished width of approx. 10 mm.

An attachment adapter is required to use the binder attachment.





bernina.com/foot-C22

Elasticator Foot




For sewing projects with elastic tapes, the Elasticator Foot is best suited. It succeeds in evenly gathering the fabric and accurately sewing in the elastic on home textiles, swimwear and sportswear. The Elasticator Foot also masters the professional creation of lingerie optimally.



502 040 60 22 А

Hems and Topstitching

Blindstitch Foot





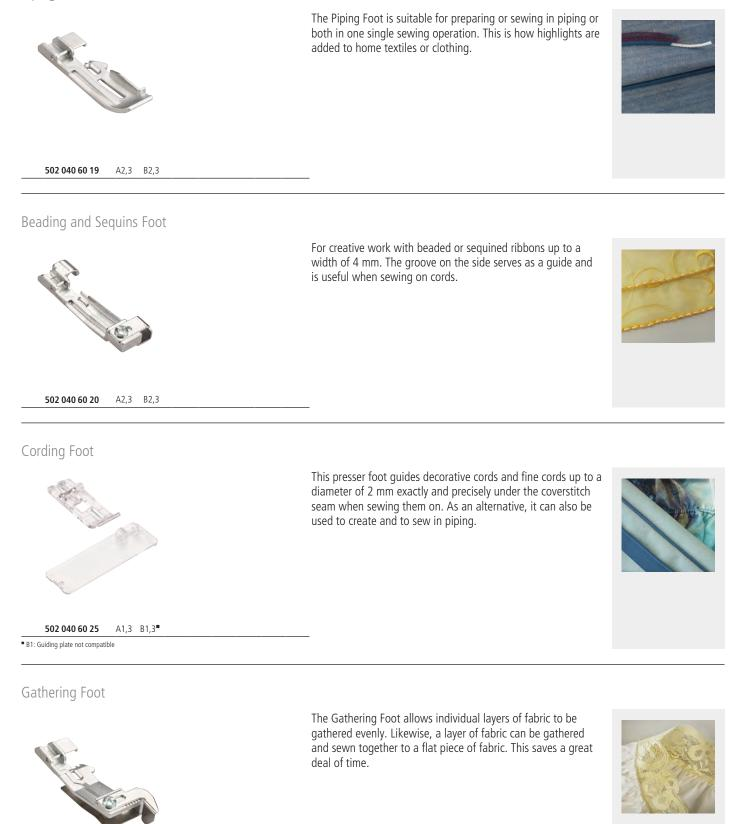
502 040 60 28 A1,3 B1,3

This Binder Attachment creates practical edge finishes using unfolded bias tape of 40 up to 50 mm in width. For the professional look, the bias tape can also be self-created.



Decorative Sewing

Piping Foot



502 040 55 72 A2,3 B2,3

Decorative Sewing

Lace Foot



502 040 60 27 A1,3 B1,3

Hemmer and Lace Foot



502 040 60 31 A1,3 B1,3

To sew on lace, trims and ribbons on hems. The bottom edge of the fabric is simultaneously neatened with a narrow or wide coverstitch, creating a flat joining seam.



This presser foot sews on ribbons or lace below a fabric edge which is simultaneously folded to form a hem. A coverstitch finishes both edges at the same time. In doing so, the material is folded by 1 cm.



Presser Foot Sets

Presser Feet Set Cover/Combo



502 040 60 32 A1,3 B1,3

This set for the bernette cover and combo machines contains 7 practical presser feet for decorative coverstitch seams.

Set Contents

Binder Attachment for Unfolded Bias Tape Standard Presser Foot with Clear Sole Hemmer and Lace Foot Hemmer Foot Cording Foot Lace Foot Belt-Loop Foot



Presser Feet Set Overlock/Combo



502 040 60 23 A2,3 B2,3

This set for the bernette overlockers and combo machines contains 6 practical presser feet which are best-suited for decorative overlock seams.

Set Contents Ribbon–Couching Foot Elasticator Foot Blindstitch Foot Piping Foot Beading and Sequins Foot Gathering Foot



clean at all times.

Other Accessories

Cut-Offs Bin



 502 040 51 24
 A2,3

 502 040 55 37
 B1,2,3

BERNINA Tweezers



С

D E

F

G

The BERNINA tweezers make threading the overlocker effortless. Thread remnants still remaining in the machine can be removed with it.

The Cut-Offs Bin can be easily fitted to the machine. It catches fabric scraps or thread chains and helps keep your workspace






CS Lock Tool

031 564 52 00

А

Does not fit in the accessories holder in the looper cover

В



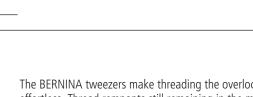
With the CS-Lock Tool, the needle threads can be pulled between foot and stitch plate easily. This eases cutting and locking the cover- and chainstitch. The scale serves as tool to measure hems, seams or mark fabrics. The scale can additionally be used to adjust the seam guide. The CS lock tool is made of soft plastic which is gentle on thread and fabric.





bernina.com/coverstitch-lock tool





Other Accessories

Carrying Case for Overlockers/Sergers



А

502 010 72 00

XL Trolley System



036 180 70 00

Keeps your overlocker in tip-top condition when traveling, and protects it when not in use.



The practical trolley and embroidery-module bag are very sturdy, and are perfect for transporting your machine when you're on the go. Numerous inner and outer pockets offer plenty of room for accessories. Robust wheels and an extendable telescopic handle allow you to pull your sewing machine and attached embroidery module behind you with ease. The side handles are also convenient when loading and unloading the bags. The embroidery-module bag can be attached to the trolley's telescopic handle or carried separately with the adjustable shoulder strap.

G





bernina.com/XL-trolley

bernette for all my ideas







Not all accessories are available in all countries. Modifications of the product range and the function of individual articles are reserved. For more information, visit www.bernette.com and contact your bernette dealer.

